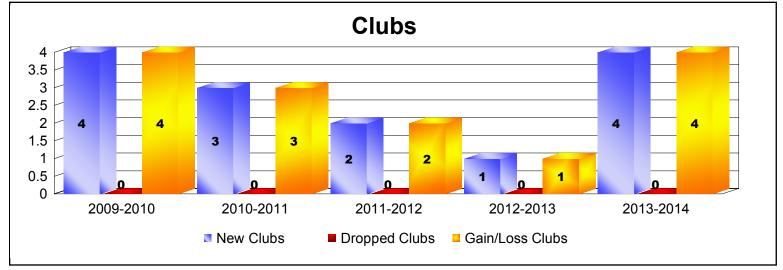
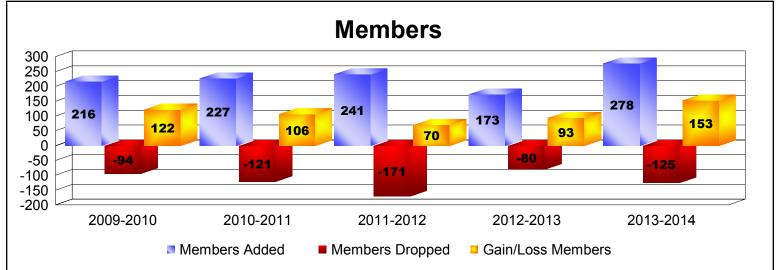
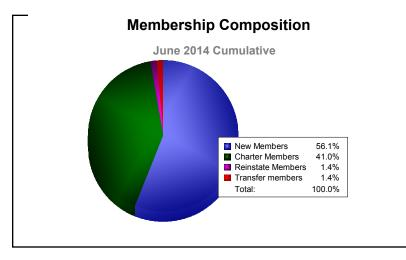
District 114 M

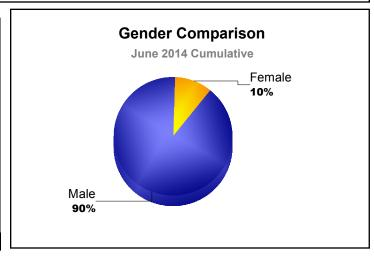
As of June 2014 Cumulative

Year	New Clubs	Dropped Clubs	Gain/ Loss Clubs	New Members	Charter Members	Reinstate Members	Transfer Members	Total Member Added	Total Members Dropped	Gain/ Loss Members
2009-2010	4	0	4	119	94	0	3	216	-94	122
2010-2011	3	0	3	147	77	0	3	227	-121	106
2011-2012	2	0	2	166	71	1	3	241	-171	70
2012-2013	1	0	1	149	20	1	3	173	-80	93
2013-2014	4	0	4	156	114	4	4	278	-125	153
Average	3	0	3	147	75	1	3	227	-118	109









MBR0065 Page 1 of 1 9/2/2014 12:29:53PM